Math 245: Discrete Mathematics	Previously:— Logical Form and Equivalence 1 of 2
The Logic of Compound Statements	Statements: Sentences that are either TRUE or FALSE , but not
Conditional Statements; Valid and Invalid Arguments	both.
Lecture Notes #3	<i>Logical symbols:</i> ∼ not ∧ and ∨ or
Peter Blomgren	
Department of Mathematics and Statistics San Diego State University San Diego, CA 92182-7720 blomgren@terminus.SDSU.EDU http://terminus.SDSU.EDU	Statement form: An expression made up of statement variables and symbols that becomes a statement when actual statements are substituted for the state- ment variables.
Id: lecture.tex,v 1.16 2006/09/07 18:24:34 blomgren Exp \$	
The Logic of Compound Statements: Conditional Statements; Valid and Invalid Arguments – p. 1/60	The Logic of Compound Statements: Conditional Statements; Valid and Invalid Arguments - 1
Previously:— Logical Form and Equivalence 2 of 2	Conditional Statements if-then / \rightarrow
Truth table: A table showing all possible truth-value combinations of the statement variables $(p, q, r,)$, as well as the corresponding truth values for a simple, or	A logical inference or deduction is made from a hypothesis to a conclusion.
compound, statement of interest. (In the case of a compound statement, we also tend to include	Let p and q be statements. A sentence of the form "if p then q " is denoted by
columns for intermediate statements.)	p ightarrow q
Logical equivalence: Two logical expressions with the same truth values (columns in a truth table), are said to be logically equivalent (<i>i.e.</i> two different ways of expressing the "same thing.")	p is the hypothesis , and q the conclusion . \rightarrow is a logical connective, and like \land , \sim and \lor it can be used to join statements to create new statements.
Tautology: A logical expression that is always $true$ (for all "input" logical variables.) <i>E.g.</i> $p \lor (\sim p)$.	To define $p \rightarrow q$ as a statement, we must specify the truth values for $p \rightarrow q$ just as we did for $p \wedge q$ (and friends).
Contradiction: A logical expression that is always false (for all "input" logical variables.) <i>E.g.</i> $p \land (\sim p)$.	$p \rightarrow q$ just as we did for $p \rightarrow q$ (and menus).

If-Then (\rightarrow) Truth Table

The formal definition of truth values for \rightarrow is based on its everyday intuitive meaning.

The promise "*If* you show up for class on Tuesday, *then* you will get an A in this class" is **false** only if you **do** show up for class on Tuesday, and **do not** get an A in this class. In all other cases it is true (the promise is not broken.)

Hence the truth table looks like:

p	q	$p \rightarrow q$
Т	Т	Т
Т	F	F
F	Т	Т
F	F	Т

The Logic of Compound Statements: Conditional Statements; Valid and Invalid Arguments - p. 5/60

"Vacuously True" / "True By Default"

A conditional statement $(p \rightarrow q)$ that is **true** by virtue of the fact that the hypothesis (p) is **false** is often called **vacuously true** or **true by default**.

The statement "If you show up for work on Tuesday morning, then you will get the job" is vacuously **true** if you do not show up for work on Tuesday morning. (In this case there is **no** promise, hence it cannot be broken.)

Example: Truth Table for $p \lor (\sim q) \rightarrow (\sim p)$

Recall:

Definition: Conditional —

If p and q are statement variables, the **conditional** of q by p is "if p then q" or "p implies q" and is denoted $p \rightarrow q$. It is false when p is true and q is false; otherwise it is true.

p	q	$\sim p$	$\sim q$	$p\vee(\simq)$	$p \lor (\sim q) \rightarrow (\sim p)$
Т	Т	F	F	Т	F
Т	F	F	Т	Т	F
F	Т	Т	F	F	Т
F	F	Т	Т	Т	Т

The Logic of Compound Statements: Conditional Statements; Valid and Invalid Arguments - p. 6/60

Logical Equivalences Involving \rightarrow

Example: Showing that $(p \lor q) \rightarrow r \equiv (p \rightarrow r) \land (q \rightarrow r)$

p	q	r	$(p \lor q)$	$p \rightarrow r$	$q \rightarrow r$	$(p \lor q) \to r$	$(p \rightarrow r) \land (q \rightarrow r)$
Т	Т	Т	Т	Т	Т	Т	Т
Т	Т	F	Т	F	F	F	F
Т	F	Т	Т	Т	Т	Т	т
Т	F	F	Т	F	Т	F	F
F	Т	Т	Т	Т	Т	Т	Т
F	Т	F	Т	Т	F	F	F
F	F	Т	F	Т	Т	Т	Т
F	F	F	F	Т	Т	Т	Т

Since the last two columns match, we have shown that $(p \lor q) \rightarrow r \equiv (p \rightarrow r) \land (q \rightarrow r).$

Negation of a Conditional Statement

The negation of "if p then q " is logically equivalent to " p and not q "

Proof:

p	q	$p \rightarrow q$	$\sim q$	$\sim (p \rightarrow q)$	$p \wedge \sim q$
Т	Т	Т	F	F	F
Т	F	F	Т	Т	Т
F	Т	Т	F	F	F
F	F	Т	Т	F	F

Example: (Note that we use \sim ($\sim q$) $\equiv q$)

- \sim "If my car is in the shop, then I cannot get to class."
- \equiv "My car is in the repair shop, and I can get to class."

The Logic of Compound Statements: Conditional Statements; Valid and Invalid Arguments - p. 9/60

Examples: Writing the Contrapositive

(#1) The contrapositive of:

"If Howard can swim across the lake, then Howard can swim to the island."

is

"If Howard cannot swim to the island, then Howard cannot swim across the lake."

(#2) The contrapositive of:

"If today is Easter, then tomorrow is Monday."

is

"If tomorrow is not Monday, then today is not Easter."

The Contrapositive of a Conditional Statement

Definition: Contrapositive —

The **contrapositive** of a conditional statement of the form "if p then q" is,

"If
$$(\sim q)$$
 then $(\sim p)$ "

Symbolically, the contrapositive of (p
ightarrow q) is $((\sim q)
ightarrow (\sim p)).$

You will be asked (see homework) to show that *A conditional statement is logically equivalent to its contrapositive*, *i.e.*

$$(p \rightarrow q) \equiv ((\sim q) \rightarrow (\sim p))$$

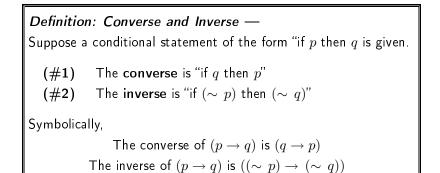
The Logic of Compound Statements: Conditional Statements; Valid and Invalid Arguments – p. 10/60

The Contrapositive is an Important Tool

We will see the contrapositive form later on in this class:

The logical equivalence of a conditional statement and its contrapositive is the basis for one of the laws of deduction (*modus tollens*), and for the *contrapositive method of proof*.

The Inverse and Converse of a Conditional Statement



Note: The inverse and converse are *not* logically equivalent to the statement; they are, however, logically equivalent to each other, since the inverse is the contrapositive of the converse.



Midterm alert!

The Logic of Compound Statements: Conditional Statements; Valid and Invalid Arguments - p. 13/60

"If, and only if" — The Bi-conditional

Definition: If, and Only If -

Given the statement variables p and q, the **bi-conditional of** pand q is "p if, and only if, q" and is denoted $(p \leftrightarrow q)$. It is true if both p and q have the same truth values, and is false if pand q have opposite truth values. The words *if and only if* are sometimes abbreviated *iff*.

p	q	$p \leftrightarrow q$
Т	Т	Т
Т	F	F
F	Т	F
F	F	Т

"Only if"

To say "p only if q" means that p can take place only if q takes place also. That is, if q does not take place, then p cannot take place.

By the logical equivalence of the contrapositive, we can also say that if p occurs, then q must also occur.

Definition: Only If — If p and q are statements, p only if q means "if not q then not p" or equivalently, "if p then q."

The Logic of Compound Statements: Conditional Statements; Valid and Invalid Arguments – p. 14/60

Order of Operations

In order of operations \leftrightarrow is co-equal with \rightarrow , and we have the following precedence for our five logical connectives

highest	1	~
\downarrow	2	\land , \lor
lowest	3	\rightarrow , \leftrightarrow

Order of operations

"if", "only if" and "if, and only if"

According to the definitions of "if" and "only if", saying "p if, and only if q" should mean the same as saying "p if q" and "p only if q." That is indeed the case... again we look at the truth table.

		p only if q	$p \; {\sf if} \; q$	p iff q	$(p ext{ on} y ext{ if } q) ext{ and } (p ext{ if } q)$
p	q	$(p \rightarrow q)$	$(q \rightarrow p)$	$(p \leftrightarrow q)$	$(p \to q) \land (q \to p)$
Т	Т	Т	Т	Т	Т
Т	F	F	Т	F	F
F	Т	Т	F	F	F
F	F	Т	Т	Т	Т

Since the last two columns are equal, the statement forms are equivalent, *i.e.* $(\mathbf{p} \leftrightarrow \mathbf{q}) \equiv (\mathbf{p} \rightarrow \mathbf{q}) \land (\mathbf{q} \rightarrow \mathbf{p}).$

The Logic of Compound Statements: Conditional Statements; Valid and Invalid Arguments – p. 17/60

Solved Problems

Epp-1.2.28, 1 of 2

Epp-1.2.28 "Do you mean that you think you can find out the answer to it" said the March Hare.

"Exactly so," said Alice.

"Then you should say what you mean," the March Hare went on.

"I do," Alice hastily replied; "at least — at least I mean what I say — that's the same thing you know."

"Not the same thing a bit!" said the Hatter. "Why, you might just as well say that "I see what I eat" is the same thing as "I eat what I see!"

—from "A Mad Tea Party" in *Alice in Wonderland*, by Lewis Carroll.

That Hatter is right. "I say what I mean" is not the same thing as "I mean what I say." Rewrite in if—then form, and explain the difference.

Necessary and Sufficient Conditions

The phrases *necessary condition* and *sufficient condition*, as used in formal English correspond exactly to their definitions in logic:

Definition: Sufficient and Necessary Conditions — If r and s are statements:							
r is a sufficient condition for s	means	"if r then s "					
r is a necessary condition for s	means	"if not r then not s "					

Note that due to the equivalence between a statement and its contrapositive:

r is a **necessary condition** for s also means "if s then r"

The Logic of Compound Statements: Conditional Statements; Valid and Invalid Arguments - p. 18/60

Solved Problems

Epp-1.2.28, 2 of 2

The if-then form of "I say what I mean" is

"If I mean something, then I say it."

 $(mean) \rightarrow (say)$

The if-then form of "I mean what I say" is

"If I say something, then I mean it."

 $(say) \rightarrow (mean)$

The two statements are the *converse* of each other, and are *not logically equivalent*.

Corresponds to Epp-v2.0-1.2.24

Homework #1 — Due 9/15/2006, 12:00pm, GMCS-587

Epp-1.2: 13, 24, 25, 26, 27

Epp-1.1: 3, 14, 16, 21, 25, 29, 31, 37, 41

Extra Brain-Twister (for fun): Epp-1.1.54

The Logic of Compound Statements: Conditional Statements; Valid and Invalid Arguments - p. 21/60

Abstracting the Content from the Arguments

We have already seen (Lecture Notes #2) that we can separate the content from the argument, recall:

Statement A:

If Jane is a math major or Jane is a CS major, then Jane will take Math 245. Jane is a CS major. Therefore, Jane will take Math 245.

Abstract logical form	With our new symbol
If p or q , then r .	lf p or q , then r .
q .	q .
Therefore, r	∴ r

Arguments — Introduction

We are now going to use our new tools / language — logic statements, connectives, conditionals... to generate *arguments*.

In mathematics / logic an argument is not a dispute, rather...

Definition: Argument —

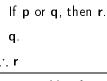
An **argument** is a sequence of statements. All statements but the final one are called **premises** (or **assumptions** or **hypotheses**). The final statement is called the **conclusion**. The symbol "...", read "therefore," is normally placed just before the conclusion.

We will be concerned with determining whether an argument is *valid*, that is, to determine whether the conclusion follows necessarily from the preceding statements.

The Logic of Compound Statements: Conditional Statements; Valid and Invalid Arguments - p. 22/60

Valid Arguments

When we consider the abstract form of an argument, e.g.



we think of p, q, and r as variables for which statements may be substituted.

Definition: Valid Argument Form —

To say that an *argument form* is valid means that no matter what particular statements are substituted for the statement variables in its premises, if the resulting premises are *all true*, then the conclusion is also true.

To say that *an argument* is valid means that its form is valid.

Valid Arguments

The truth of the conclusion of a valid argument follows *necessarily* or *inescapably* or *by logic alone* from the truth of its premises.

It is impossible to have a valid argument with true premises and a false conclusion.

When an argument is valid and its premises are true, the truth of the conclusion is said to be *inferred* or *deduced* from the truth of the premises.

The Logic of Compound Statements: Conditional Statements; Valid and Invalid Arguments – p. 25/60

Example Time!!!

A Valid Argument Form

Show that the following argument form is valid:

 $p \lor (q \lor r)$ $\sim r$ $\therefore \quad (p \lor q)$

va	riabl	es		premises	conclusion	
p	q	r	$(q \lor r)$	$p \lor (q \lor r)$	$\sim r$	$(p \lor q)$
Т	Т	Т	Т	Т	F	_
Т	Т	F	Т	Т	Т	Т
Т	F	Т	Т	Т	F	_
Т	F	F	F	Т	Т	Т
F	Т	Т	Т	Т	F	_
F	Т	F	Т	Т	Т	Т
F	F	Т	Т	Т	F	—
F	F	F	F	F	Т	_

The Logic of Compound Statements: Conditional Statements; Valid and Invalid Arguments - p. 27/60

Testing for Validity

To test an argument form for validity:

- (1) Identify the premises and conclusion of the argument.
- (2) Construct a truth table showing the truth values of all the premises and the conclusion.
- (3) Find the *critical rows* in which all the premises are true.
- (4) In each critical row, determine whether the conclusion of the argument is also true.
 - (a) If in each critical row the conclusion is also true, then the argument form is valid.
 - (b) If there is at least one critical row in which the conclusion is false, the argument form is invalid.

The Logic of Compound Statements: Conditional Statements; Valid and Invalid Arguments - p. 26/60

Example Time!!!

An Invalid Argument Form

Show that the following argument form is invalid:

 $p \to q \lor \sim r$ $q \to p \land r$ $\therefore \quad p \to r$

va	riabl	es				premi	conclusion	
p	q	r	$\sim r$	$q \lor \sim r$	$p \wedge r$	$p \to q \lor \ \sim \ r$	$q \to p \wedge r$	$p \rightarrow r$
T T F F F	T F F T F F	T F T F T F F	F T F T F T F T	T F T T F F T	T F F F F F	T T F T T T T	Т F T F F F T T	T - F - T T

Modus Ponens — The Method of Affirming

If we have an argument of the form:

The fact that this argument forms is valid is called modus ponens (from Latin).

		premis	es	conclusion
p	q	$p \rightarrow q$	p	q
Т	Т	Т	Т	Т
Т	F	F	Т	-
F	Т	Т	F	-
F	F	Т	F	-

The Logic of Compound Statements: Conditional Statements; Valid and Invalid Arguments - p. 29/60

Disjunctive Addition

Generalization

Disjunctive addition is used for making generalizations:

p	
 $(p \lor q)$	<i>.</i>

	q
. . .	$(p \lor q)$

				_				
		premises	conclusion				premises	conclusion
p	q	p	$p \lor q$		p	q	q	$p \lor q$
Т	Т	Т	Т		Т	Т	Т	Т
Т	F	Т	Т		Т	F	F	-
F	Т	F	-		F	Т	Т	Т
F	F	F	_		F	F	F	_

Example: Students (p) and [LOGICAL OR] Seniors (q) get a discount at store X. You are a student (p), therefore $((p \lor q))$ you get a discount.

Modus Tollens — The Method of Denying

If we have an argument of the form:



The fact that this argument forms is valid is called modus tollens (from Latin).

		prem	ises	conclusion
p	q	$p \rightarrow q \sim q$		$\sim p$
Т	Т	Т	F	-
Т	F	F	Т	-
F	Т	Т	F	-
F	F	ТТ		Т

The Logic of Compound Statements: Conditional Statements; Valid and Invalid Arguments - p. 30/60

Conjunctive Simplification

Specialization

Conjunctive simplification is used for particularizing:

	$p \wedge q$		$p \wedge q$
. [.] .	p	<i>.</i> :.	q

		premises	conclusion
p	q	$p \wedge q$	p
Т	Т	Т	Т
Т	F	F	_
F	Т	F	_
F	F	F	_

		premises	conclusion
p	q	$p \land q$	q
Т	Т	Т	Т
Т	F	F	_
F	Т	F	_
F	F	F	_

Example: You are tired of logic and Peter. Therefore (in particular) you are tired of logic.

Disjunctive Syllogism

Elimination

Disjunctive Syllogisms are used to rule out possibilities:

$(p \lor q)$	$(p \lor q)$
$\sim q$	$\sim p$
$\therefore p$	$\therefore q$

		prem	ises	conclusion			prem	ises	conclusion
p	q	$p \lor q$	$\sim q$	p	p	q	$p \lor q$	$\sim p$	q
Т	Т	Т	F	-	Т	Т	Т	F	-
Т	F	Т	Т	Т	Т	F	Т	F	-
F	Т	Т	F	-	F	Т	Т	Т	Т
F	F	F	Т	-	F	F	F	Т	-

Example: You are tired of logic or surfing. You are not tired of surfing. Therefore you are tired of logic.

The Logic of Compound Statements: Conditional Statements; Valid and Invalid Arguments - p. 33/60

Hypothetical Syllogism — Example

"If it is sunny, the sky is blue"

"If the sky is blue, we'll go surfing"

Therefore, "If it is sunny, we'll go surfing"

	(sunny) o (sky blue)
	$(sky \ blue) o (surfing)$
•	(sunny) o (surfing)

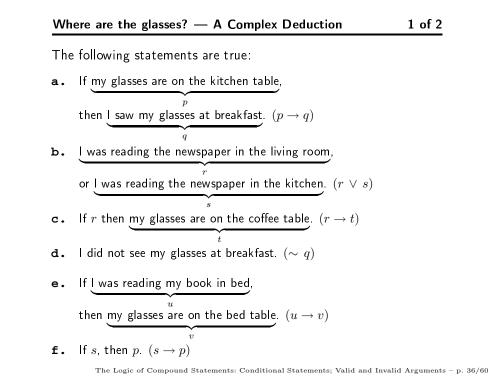
Hypothetical Syllogism

Hypothetical Syllogisms are used to build chains of implication:

$$\begin{array}{c} p \to q \\ q \to r \\ \therefore \quad p \to r \end{array}$$

			pren	nises	conclusion
p	q	r	$p \rightarrow q$	$q \rightarrow r$	$p \rightarrow r$
Т	Т	Т	Т	Т	Т
Т	Т	F	Т	F	-
Т	F	Т	F	-	_
Т	F	F	F	-	_
F	Т	Т	Т	Т	Т
F	Т	F	Т	F	_
F	F	Т	Т	Т	Т
F	F	F	Т	Т	Т

The Logic of Compound Statements: Conditional Statements; Valid and Invalid Arguments - p. 34/60



Where are the glasses? — A Complex Deduction

We have the following:

a. $(p \rightarrow q)$ b. $(r \lor s)$ c. $(r \rightarrow t)$ **d.** $(\sim q)$ **e.** $(u \rightarrow v)$ **f.** $(s \rightarrow p)$ We make the following deductions:

1. By **a** and **d**, we deduce $(\sim p)$, by modus tollens.

- **2.** By **f** and **1**, we deduce $(\sim s)$, by modus tollens.
- By **b** and **2**, we deduce (r), by disjunctive syllogism. 3.
- **4.** By **c** and **3**, we deduce (t), by modus ponens.

Hence, the glasses are on the coffee table.

The Logic of Compound Statements: Conditional Statements; Valid and Invalid Arguments - p. 37/60

Checking for Fallacies

There are two ways...

- (1) Construct the truth table, and demonstrate that there is at least one critical row in which the premises are true, but the conclusion false.
- Find an argument of the same form (logical equivalence) with (2)true premises and a false conclusion. (Counter-example)

Fallacies A fallacy is an error in reasoning resulting in an invalid statement. Three common mistakes: (1) Using vague or ambiguous premises. (2) Assuming what is to be proved. (3) Jumping to conclusions without adequate grounds. In the next few slides we'll explore two other fallacies: (4) Converse Error (5) Inverse Error Which give rise to arguments which resemble modus ponens and modus tollens, but are invalid.

The Logic of Compound Statements: Conditional Statements; Valid and Invalid Arguments - p. 38/60

Converse Error

If Peter is a cheater, then Peter will sit in the back row.

Peter sits in the back row.

Therefore Peter is a cheater.

It is guite possible that Peter is not a cheater, but is sitting in the back row!

You will be asked (homework) to construct the truth table, showing that this type of argument is invalid.

2 of 2

Inverse Error

If Peter is a cheater, then Peter will sit in the back row. Peter is not a cheater.

Therefore Peter does not sit in the back row.

It is quite possible that Peter is not a cheater, even though he is sitting in the back row!

You will be asked (homework) to construct the truth table, showing that this type of argument is invalid.

Homework #1 — Due 9/15/2006, 12:00pm, GMCS-587

Epp-1.3: 13, 21, 39

Epp-1.3: Read examples 1.3.15, 1.3.16

Epp-1.2: 13, 24, 25, 26, 27

Epp-1.1: 3, 14, 16, 21, 25, 29, 31, 37, 41

Extra Brain-Twister (for fun): Epp-1.1.54

The Logic of Compound Statements: Conditional Statements; Valid and Invalid Arguments - p. 42/60

The Logic of Compound Statements: Conditional Statements; Valid and Invalid Arguments - p. 41/60

Application of Logic — Digital Circuits Introduction

A lot of the theory of symbolic logic we have seen so far was developed by Augustus *De Morgan* (1806–1871) and George *Boole* (1815–1864), in the 19th century.

One of the "cleanest" application of logic "in the wild" is to construction of digital logic circuits.

In essence, a processor chip is nothing but a huge collection of AND-, OR-, and NOT-switches.

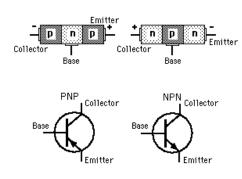
Claude **Shannon** (1916–2001) made the connection between switched systems and logic, and used formal logic to solve circuit design problems. His master's thesis *A Symbolic Analysis of Relay and Switching Circuits* was published in 1938.

Application of Logic — Digital Circuits Introduction

Claude Shannon's doctoral thesis was on *theoretical genetics*. His paper *A Mathematical Theory of Communication* (1948) founded the subject of information theory. — The idea that one could transmit pictures, words, sounds etc. by sending a stream of 1's and 0's down a wire, was fundamentally new.

In 1956, William Bradford Shockley (1910–1989), John Bardeen (1908–1991), and Walter Houser Brattain (1902–1987) received the Nobel Prize in Physics "for their researches on semiconductors and their discovery of the transistor effect."

 The transistor is the small semiconductor device which makes modern computers possible. We'll take a quick look at how to build logic circuits, using the transistor as a building block... First, let's look at the transistor:



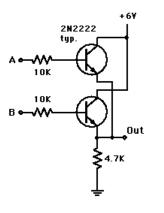
"A bipolar junction transistor consists of three regions of doped semiconductors. A small current in the center or base region can be used to control a larger current flowing between the end regions (emitter and collector). The device can be characterized as a current amplifier, having many applications for amplification and switching."

Note: Figures and text "borrowed" from

http://hyperphysics.phy-astr.gsu.edu/

The Logic of Compound Statements: Conditional Statements; Valid and Invalid Arguments – p. 45/60

The Transistor OR Gate



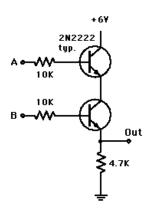
"The use of transistors for the construction of logic gates depends upon their utility as fast switches. When the base-emitter diode is turned on enough to be driven into saturation, the collector voltage with respect to ground may be less than a volt and can be used as a logic 0 in the TTL logic family."

 $A \vee B$

Here, if we connect a **true** value ("1", or +6V) to at least one of A and B, then there is a path from *out* to +6V, and the output value if **true**. Otherwise there is no connection to +6V from the **out**, hence the value is **false** ("0", or 0V).

The Transistor AND Gate



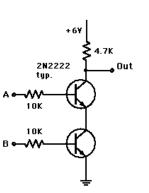


"The use of transistors for the construction of logic gates depends upon their utility as fast switches. When the base-emitter diode is turned on enough to be driven into saturation, the collector voltage with respect to ground may be less than a volt and can be used as a logic 0 in the TTL logic family."

Here, if we connect a **true** value ("1", or +6V) to both A and B, then both transistors open, and the *out* value is "1." Otherwise there is no connection to +6V from the **out**, hence the value is **false** ("0", or 0V).

The Logic of Compound Statements: Conditional Statements; Valid and Invalid Arguments – p. 46/60

The Transistor NAND Gate

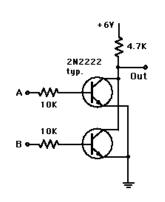


 $\sim (A \wedge B)$ nsistors for the con

"The use of transistors for the construction of logic gates depends upon their utility as fast switches. When the base-emitter diode is turned on enough to be driven into saturation, the collector voltage with respect to ground may be less than a volt and can be used as a logic 0 in the TTL logic family."

Here, if we connect a **true** value ("1", or +6V) to both A and B, then both transistors open, and the **out** value is "0." Otherwise there is no connection to 0V from the **out**, hence the value is **true** ("1", or +6V).

$\sim (A \lor B)$

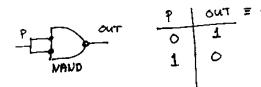


"The use of transistors for the construction of logic gates depends upon their utility as fast switches. When the base-emitter diode is turned on enough to be driven into saturation, the collector voltage with respect to ground may be less than a volt and can be used as a logic 0 in the TTL logic family."

Here, if we connect a **true** value ("1", or +6V) to at least one of A and B, then there is a path from **to** to 0V, and the **out** value if **false**. Otherwise there is no connection to 0V from the **out**, hence the value is **true** ("1", or +6V).

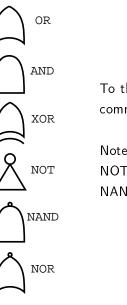
The Logic of Compound Statements: Conditional Statements; Valid and Invalid Arguments – p. 49/60

Building a NOT circuit...



By connecting the input (P) to both in-ports on the NAND-gate we get an inverter (NOT-gate).

Standard Circuit Symbols

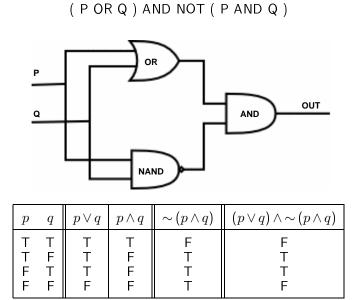


To the left we see the standard circuit symbols for common logical connectives.

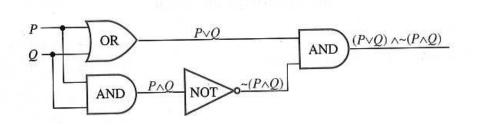
Note that we can build the missing ones (XOR and NOT) from the ones we already have (OR, AND, NAND, NOR).

The Logic of Compound Statements: Conditional Statements; Valid and Invalid Arguments – p. 50/60

Building an XOR circuit...



Finding the Logic (Boolean) Expression for a Circuit

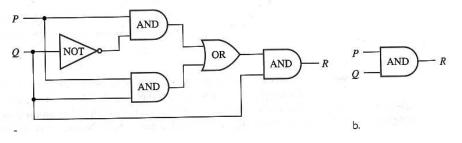


In order the find the expression for a circuit, for each gate simply apply the appropriate operation to the inputs.

The Input/Output Table for a Circuit

The Input/Output table for a circuit is a table (much like the truth table) which shows the output value of the circuit, for all possible combinations of inputs.

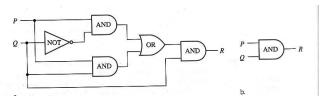
Two circuits are **equivalent** if, and only if, their input/output tables are identical.



Example of two equivalent circuits.

The Logic of Compound Statements: Conditional Statements; Valid and Invalid Arguments - p. 53/60 The Logic of Compound Statements: Conditional Statements; Valid and Invalid Arguments - p. 54/60

Showing that Two Circuits are Equivalent



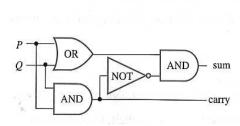
Example of two equivalent circuits.

We can *either* construct the input/output tables for the circuits and check that the tables are identical; *or* we can use our knowledge of symbolic logic.

For the circuit above:

 $\begin{array}{ll} ((P \wedge \sim Q) \lor (P \wedge Q)) \land Q \equiv & \mbox{distributive law} \\ (P \wedge (\sim Q \lor Q)) \land Q \equiv & \mbox{negation law} \\ (P \wedge t) \land Q \equiv P \land Q & \mbox{identity law} \end{array}$

Adding Bits with Circuits



Ρ	Q	Carry	Sum
1	1	1	0
1	0	0	1
0	1	0	1
0	0	0	0

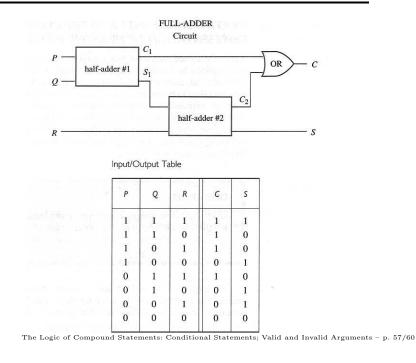
The half-adder.

When adding binary bits, we have the following (in base-2)

1	+	1	=	10
1	+	0	=	01
0	+	1	=	01
0	+	0	=	00

Adding More Bits with Circuits

The Full-Adder



Dictionary:

From www.webster.com

- *conjunction*, n., a complex sentence in logic true if and only if each of its components is true.
- *disjunction*, n., a compound sentence in logic formed by joining two simple statements by *or*.
- syllogism, n., a deductive scheme of a formal argument consisting of a major and a minor premise and a conclusion (as in "every virtue is laudable; kindness is a virtue; therefore kindness is laudable.")

Homework #1 — Due 9/15/2006, 12:00pm, GMCS-587

Read sections 1.4 and 1.5 for background and entertainment value.

(Epp-1.4.26, Epp-1.4.28 — Suggested, but not due.)

Epp-1.3: 13, 21, 39

Epp-1.3: Read examples 1.3.15, 1.3.16

Epp-1.2: 13, 24, 25, 26, 27

Epp-1.1: 3, 14, 16, 21, 25, 29, 31, 37, 41

Extra Brain-Twister (for fun): Epp-1.1.54

The Logic of Compound Statements: Conditional Statements; Valid and Invalid Arguments - p. 58/60

Homework: 3rd Edition \leftrightarrow 2nd Edition

3rd Edition	2nd Edition			
Problems				
1.1: 3, 14, 16, 21, 25, 29, 31, 37, 41	1.1: 3, 12, 14, 19, 23, 27, 29, 35, 37			
1.2: 13, 24, 25, 26, 27	1.2: 13, 20, 21, 22, 23			
1.3: 13, 21, 39	1.3: 12, 20, 38			
1.4: 26, 28	1.4: 26, 28			
Examples				
1.3.8	1.3.8			
1.3.15, 1.3.16	1.3.14, 1.3.15			

Please use the **3rd Edition** numbering when handing in your solutions.